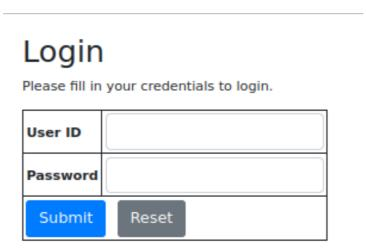
# Liberty Voters - User Manual

Enter the application through the link below: votersforliberty.com

# Login Screen

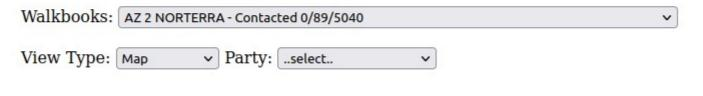


- Enter the User ID
- Enter the Password
- Click Submit
- You will be taken to the home screen

### **Home Screen**

Voter Canvass Logout

#### Voters



#### Submit Request

- Select the walkbook to be canvassed
- Select the View Type:
  - Map displays the voters on a map
  - Voter List displays a list of voters (upon clicking a voter, a form will be displayed which shows only one voter)
  - Address List displays a list of addresses (upon clicking an address, a form will be displayed which shows all of the voters at that address)
  - Individual displays a voter one at a time
- Select the Political Party (if available. This option is sometimes turned off by managers)
- Click Submit
- The map, lists or voter form will then be displayed

### Map Screen

#### **Voters**



- Voters can be filtered by political party, city, street name or odd or even house numbers by selecting the appropriate filter and clicking Go.
- Voters are displayed on the map as pins.
- Pin colors are:
  - Green Voter has not been contacted
  - Yellow User has clicked on the voter and is viewing their information
  - Blue Voter has been contacted
- Click on a pin to see the voter form.

### **Voter List**

#### **Voter List**



- Voter List displays the list of voters in the walkbook.
- The Voter List can be filtered by political party, city, street name or odd or even house numbers by selecting the appropriate filter and clicking Go.
- Clicking on a first name will display the form for that voter.

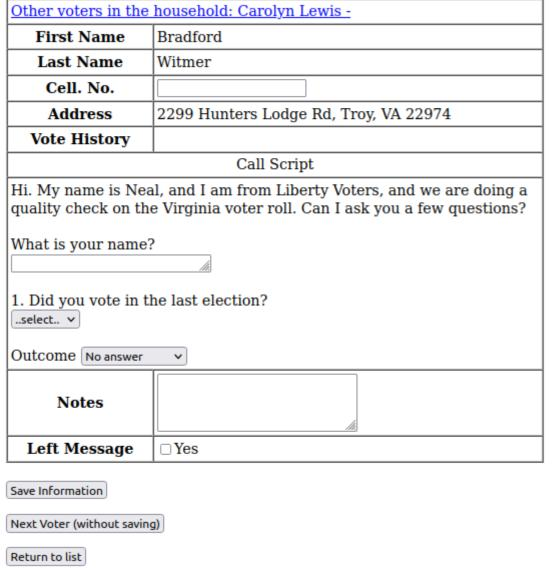
### Address List

#### **Address List**



- Address List displays the list of addresses in the walkbook.
- The Address List can be filtered by political party, city, street name or odd or even house numbers by selecting the appropriate filter and clicking Go.
- Clicking on the address will display the form for all of the voters for that address.

# Single Voter / Individual Voter Form



- The voter form displays the information for the voter
- Other voters in the household are shown at the top of the form
- The call script is the script to be used when calling the voter, it optionally includes questions that can be answered
- Save Information will save the answers and move to the next voter
- Next voter (without saving) moves to the next voter in the walkbook without saving the answers
- Return to list returns to the list of voters for this walkbook

# Multiple Voter Form

### **Voter Form**

Address	2299 H	2299 Hunters Lodge Rd, Troy, VA 22974			
Call Script					
Hi. My name is Ne questions?	eal, and I am fro	m Liberty Voters, an	d we are doing a	quality check on the Virginia	voter roll. Can I ask you a few
Name	Vote Summary	Cell. No.	Left Message	What is your name?	Did you vote in the last election?
Bradford Witmer			☐Yes		select 🗸
Notes				fic.	
Carolyn Lewis		4349061001	<b>☑</b> Yes	And I	select V
Notes					
Outcome No answer V					
Save Information					
Next Address (without saving)					
Return to list					

# Multiple Voter Form (cont.)

- The voter form displays the information for all of the voters at the address chosen
- The call script is the script to be used when calling the voter, it optionally includes questions that can be answered for the address as a whole as well as questions to be answered for each voter
- Submit request will save the answers and move to the next address
- Next address moves to the next address in the walkbook without saving the answers
- Return to list returns to the list of addresses for this walkbook